

INTERNATIONAL JOURNAL OF INNOVATIVE RESEARCH IN ELECTRICAL. ELECTRONICS. INSTRUMENTATION AND CONTROL ENGINEERING /ol. 4. Issue 6. June 2016

# Literature Review on Wind Power **Generating System**

## Gagandeep Kaur<sup>1</sup>, Dimple Pardeshi<sup>2</sup>, Balwinder Singh Surjan<sup>3</sup>

M.E. Scholar, Department of Electrical Engineering, PEC University of Technology, Chandigarh, India<sup>1,2</sup>

Associate Professor, Department of Electrical Engineering, PEC University of Technology, Chandigarh, India<sup>3</sup>

Abstract: In modern time, wind power technology has been growing widely. With the incorporation of Wind turbines together with the electrical grid, it is necessary for the system operators to know the behaviour of wind turbine under all the operating Many areas of interest in the power system such as calculation of wind speed, modelling, control and stability analysis of the wind system connected with electric grids are of importance in the modern power system. The problem related to the various effects of wind energy when integrated with the power system on the stability of the system is gaining more interest of researchers because of increasing of its penetration level. In this research paper literature review on various effects of wind power incorporation on the power system stability and several methods for the enhancement of the small signal stability of wind system integrated with electric grid is presented.

Keywords: Wind Power, wind turbine generators (WTG), DFIG, small signal stability analysis (SSSA).

## I. INTRODUCTION

Now-a-days, renewable energy sources are gaining more In Asia, India is the second leading wind market, offering attention in power sectors because of the efforts to reduce abundant prospects for international as well as domestic the usage of fossil fuels to generate the electrical power players. India is now amongst the top five countries for [1]. And wind power in modern era has become the most wind power installed capacity worldwide. The total established sources in generating the electricity amongst renewable energy installation connected with the electric all the renewable sources because of its promising grid in India attained almost 33,792 MW. In the starting of technical and economic prospects. Wind power generation has continued to increase globally. With the latest wind annual report it is stated that in 2015 around 392 GW is installed all over the world which can sufficiently supply 4% of world's electricity demand [2]. And it will continues to grow approximately 24% per year globally. With the worldwide rise of generation of electricity through wind turbines, the impact on the electric utility grids has also increased. By the end of 2015, six countries including China (145362 MW), Spain (23,025 MW), Germany (44,947 MW), USA (74,471 MW), India (25,088 MW) and UK (13,603 MW) had over 10,000 MW of the the penetration level, the power system's dynamic installed capacity [3].

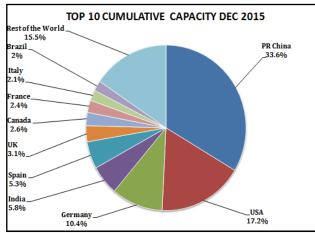


Fig. 1 Percentage share of top 10 countries in terms of cumulative capacity

2015, Wind power is about11% of total installed capacity of 260.8 GW and about 66.5% of total renewable energy capacity.

With the boosting of penetration level of wind power, the importance to make sure that the wind power penetration does not have effect on security, power quality, stability & reliability of every network of power system under all operating conditions also increased. The effect of wind power generators is insignificant on stability of power system when implemented in small scale. With the rise of performance may be influenced. In the power system sectors variable-speed WTs which uses DFIGs are gaining more importance amongst several wind generation technologies owing to low investment, great energy transfer capacity and adaptable control. Before connecting the DFIG to the grid, its detailed design and full stability analysis is essential. Also for system modelling simulation is most important.

This paper provides a literature review on several models DFIGs for wind energy conversion systems (WECS) and then analysis, effects and methods for enhancement of stability of wind power systems connected to electric grid performed by various authors. The remaining paper is arranged as subsequent sections. Section II reports the detail of DFIG and its modeling. Section III gives the brief study to power system small signal stability. The methods of stability enhancement in WECS are summarized in Section IV. And, conclusions are provided in section V.



INTERNATIONAL JOURNAL OF INNOVATIVE RESEARCH IN ELECTRICAL. ELECTRONICS. INSTRUMENTATION AND CONTROL ENGINEERING Vol. 4. Issue 6. June 2016

## **II. DFIG MODELING FOR STABILITY ANALYSIS**

Wind turbines may be categorized as follows:

- Fixed speed WTs- which works at a constant speed which is set by the operator and induction generator is used shown in figure 2.
- Variable speed wind turbines- make use of DFIG or else permanent magnet synchronous machine (PMSM) shown in figure 3.

In brief, WT model may be principally classified in three elements namely, generator, mechanical drives, control systems and converters. The modeling of the generators is having more important.

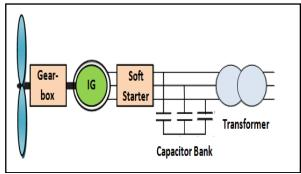


Fig. 2 Schematic diagram of Constant-speed WT

In this review paper, DFIG model is taken into account. Fig. 3 illustrates the fundamental arrangement of a DFIG based WECS attached with electric grid. WT and DFIG are joined mechanically through gearbox and coupling Electromagnetic Torque: shaft. DFIG is similar to wound rotor induction generator on construction point of view. But in DFIG, the stator windings are having a direct connection with electric grid and through back-to-back variable frequency voltage source based converters, the rotor windings are connected. The rotor unit permits a variable-speed operation which varies largely from sub-synchronous speed to supersynchronous speed. Two back-to-back converters that are joined through rotor permits to decouple the control action of DFIG. The power generation of DFIG can be optimized and stability may be improved by employing a rotor side converter (RSC).

Whereas, with the desired power factor, a fairly constant voltage at the DC link is ensured by Grid side converter (GSC). Both of the converters used in this configuration can be modeled in the same way like four-quadrant Pulsewidth modulation (PWM) converters. The flow of power from/to the rotor and stator of DFIG might be controlled both in direction and magnitude by adjusting the switching of Insulated-gate bipolar transistors (IGBT). As a result of which, the electrical power at fixed frequency and voltage may be generated on stator terminals and can be injected within the electric grid over extensive operating range. The DFIG may be assumed to be a conventional Induction generator having a rotor voltage which is non-zero.

Simulations of DFIG based WTS has been studied within many papers [4] [5] [6][7].

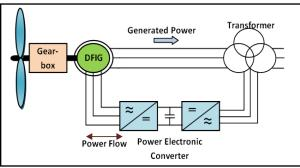


Fig. 3. Schematic diagram of DFIG based WT [36]

DFIG can be modeled by using following mathematical equations [8]:

$$V_{ds} = -i_{ds}R_{s} - \varphi_{qs}\omega_{s} + \frac{1}{\omega_{b}}\frac{\partial\varphi_{ds}}{\partial t}$$
(1)

$$V_{qs} = -i_{qs}R_s + \varphi_{ds}\omega_s + \frac{1}{\omega_b}\frac{\partial\varphi_{qs}}{\partial t}$$
(2)

$$V_{dr} = i_{dr}R_r - \varphi_{qr}s\omega_s + \frac{1}{\omega_b}\frac{\partial\varphi_{dr}}{\partial t}$$
(3)

$$V_{qr} = i_{qr}R_r + \varphi_{dr}s\omega_s + \frac{1}{\omega_b}\frac{\partial\varphi_{qr}}{\partial t}$$
(4)

where

$$\varphi_{ds} = -X_{ss}i_{ds} + X_{m}i_{dr}$$
(5)

$$\varphi_{qs} = -X_{ss}\mathbf{1}_{qs} + X_{m}\mathbf{1}_{qr} \tag{6}$$

$$\varphi_{dr} = X_{rr} \mathbf{1}_{dr} - X_{rr} \mathbf{1}_{ds} \qquad (7)$$
  
$$\varphi_{rr} = X_{rr} \mathbf{i}_{a} - X_{rr} \mathbf{i}_{as} \qquad (8)$$

$$\varphi_{\rm qr} = X_{\rm rr} \mathbf{1}_{\rm q} - X_{\rm m} \mathbf{1}_{\rm qs}$$

$$T_{em} = X_m(i_{dr}i_{qs} - i_{qr}i_{ds})$$

Pablo Ledesma et al. suggested a DFIG model which useful for the study of transient stability. This model has taken into account two assumptions: i ) Electromagnetic transients in the branch linking the grid & inverters and stator are neglected, ii ) By neglecting the current control loop dynamics, the current control can be taken into account as instantaneous value. MATLAB software is used for the study [9].

Istvan Erlich et al. [10] studied the DFIG modeling and modelling of converters for stability analysis. A reducedorder model of DFIG is developed to facilitate proficient computation, which limits the calculation of the fundamental component of frequency. In this paper improved model is presented which allows to consider the alternating component of rotor current, that is essential for initiation of the crowbar operation. Various appropriate models of RSCs and GSCs in addition to dc-link is presented which has considered all four possible modes of operation. For studies of power system simulation the model which is presented is useful.

Andreas et al. [11] presented an alternative approach to obtain third-order model for DFIG as well as introduced the possibility to develop a model of rotor circuit's voltage sources that can be useful for simulation of several generating methods, like variable-speed WECS. The goal of this report is to get a set of some simplified equations as compared to which are commonly used. To make the



INTERNATIONAL JOURNAL OF INNOVATIVE RESEARCH IN ELECTRICAL, ELECTRONICS, INSTRUMENTATION AND CONTROL ENGINEERING Vol. 4. Issue 6. June 2016

dynamic simulation of DFIG easier a model is presented in on the dynamics of whole system may be analysed. The this paper.

An extension [m3] in which DC-components of stator are influenced by the variable-speed WTG which constitutes ignored with not ever-increasing the modelling and power electronic converters. The effect of DFIG on small simulation efforts significantly has been presented in [12]. signal stability is reported in [22]. Simulation results, which explain the performance of In reference [24], the DFIG's full order model with series DFIG and is related control systems during fault conditions are also provided in this paper. In this publication, modelling of the grid is done by algebraic equations so that we can get better simulation results than the alternative calculations of instantaneous values based on full order models for both grid as well as DFIG.

In [13], the steady-state behaviour of DFIG based WECS in MATLAB has been analysed. Various characteristics of DFIG, including real and reactive-power over speed and torque-speed characteristics simulation is done. From the simulation results, the operating characteristics of DFIG are examined. From simulation results, it can be clearly said that by injecting rotor voltage of DFIG, its characteristics are affected. The overall modelling and simulation of DFIG based WTS which is attached with the grid has been reported in [14]. Modelling and simulation of complete system is done in MATAB/Simulink such that it may become suitable for modelling and simulation of various configurations type of induction generator [14]

The dynamic performance of grid connected DFIG based WT with the occurrence of disturbances has been presented in reference [15]. In which for studying the WTG response to voltage sags, frequency control, voltage control and variations of wind, DFIG model has been presented and used. In [16], Ekanayake et al. investigated that accurate models of generator are required for In reference [30], a model is built to examine the dynamic analysing the influence of installation of DFIG on operation and control of power system. A third and fifth order generator models have been illustrated and WT control is studied in this research paper. The functioning control parts, aerodynamics and mechanical drive train. of DFIG during network fault is also studied. In [17, 18], by neglecting the DFIG's stator flux dynamics, a thirdorder model is suggested which offers a correct mean value [16] however some of the DFIG main dynamics are also neglected. Zhenhua Jiang et al. [19], added up the energy storage system to the DFIG based WTS, owing to the irregularity of power generation through wind. With a bi-directional DC/DC power converter in DFIG based WTS, a battery is provided to the DC link of converters. To get the smooth output power with wind variations, the energy storage device can be controlled.

### **III.SMALL SIGNAL STABILITY**

Power system small signal stability has been perfectly explained in [20], [21].

The problem of small signal instability mainly occurs because of the lacking of damping torque that can lead to terminal voltage after fault occurrence in grid. The DFIG's increasing amplitude of the rotor oscillations. The system response to various disturbances and the consequent action stability may be characterized by Eigen values of the of the over-current protection is illustrated in this study. matrix of system. The reflection of variations in the A research on small signal stability in various kinds of working environment of the power system can be seen in wind power generators connected with power system is the Eigen values of the state matrix of the system's state described in [33]. For improving the small signal stability matrix [23]. By inspecting the sensitivity of the Eigen various devices such as Power system stabilizer (PSS), values concerning system parameter variations, the effect Static Synchronous Compensator (STATCOM), Series

dynamic performance of DFIG may be significantly

GSC is provided. By considering the linearized model, the stability of this system has been examined. This model is useful whenever there is imbalance of grid voltage. To minimize the effects of stator flux oscillations and voltage unbalance, the arrangement shown in this research paper can be a better substitution.

The sub/super-synchronous operation of DFIG system has been presented in [25]. For the DFIG-based WTS, the influence of damping controller on several ways of operation is studied in this paper. And in sub/supersynchronous method, the effectiveness of damping controller is also examined. A direct drive permanent generator (DDPMG) based WT model along with associated controllers has been presented in [26]. From this model, SSSA model is obtained. SSSA of distribution system based upon renewable energy is presented in [27]. Static, induction and synchronous generators are used to feed the distribution system. The influence of improved adaptation of DFIG based WECS on the small signal stability of single machine infinite bus (SMIB) is investigated in [28]. SSSA of large scale DFIG-based variable speed WTs integration is addressed in [29].

### **IV.METHODS OF STABILITY ENHANCEMENT**

response of DFIG based WECS when integrated with power system during several grid faults. The various parts of this model consist of the induction generator, the The system response during grid fault has been examined. The saturation impact of the generator during faults is studied also. The DFIG integrated WT model is built in Simulink in MATLAB and the simulations of the model are studied when grid faults occurs.

Reference [31], investigated the effect on power system load modelling of wind farm which is DFIG-based. The small scalar capacity wind farm do not carry great effect on modelling of load, hence making use of ZIP model (constant impedance, constant current and constant power) in parallel with model of the load induction motor is appropriate. The parallel use of ZIP model with model of induction generator may provide more precise results [33]. In [32], for studying the dynamics behaviour of gridconnected system during disturbance, modelling and simulation of a DFIG-based WECS are done. The simulation results show the capability of DFIG to regain



INTERNATIONAL JOURNAL OF INNOVATIVE RESEARCH IN ELECTRICAL, ELECTRONICS, INSTRUMENTATION AND CONTROL ENGINEERING Vol. 4. Issue 6. June 2016

dynamic braking resistor (SDBR) and different controllers can be used. High-Voltage Alternating Current (HVAC) and High-Voltage Direct Current (HVDC) can also be employed for the performance enhancement. And for tuning of controllers different optimization techniques such as Genetic Algorithm (GA) and Particle Swarm [16] Ekanayake J.B., Holdsworth L., Xue Guang Wu, Jenkins N., Optimization (PSO) can be used [8, 33, 34, 35].

#### **V. CONCLUSION**

In this paper, review on various models of WECS, modeling of DFIG, SSSA and methods for the enhancement of stability has been presented. From this review presented, it is observed that the study of the energy system embedded with renewable energy sources such as wind power can be performed by taking suitable assumptions to emphasis upon the effect to be studied. The study is well affected by the type of model and the controllers used in the system. The performance of the system can be enhanced through proper tuning of controllers using several optimization techniques and also by using the devices such as HVDC, HVAC, SDBR, FACT devices like STATCOM etc.

#### REFERENCES

- Heier Siegfried, "Grid integration of wind energy conversion [1] systems". Chichester, Wiley, UK, 2006.
- Wind report by World Wind Energy Association, 2015-[2] http://www.wwindea.org/hyr2015/
- Global Wind Report Annual Market Update 2015 by Global Wind [3] Energy Council (GWEC)- www.gwee.net
- [4] Neris A.S., Vovos N.A., and Giannakopaulos G. B., " A variable speed wind energy conversion scheme for connection to weal ac systems," IEEE Trans. Energy Convers., Mar 1999 14, (1), p.p. 122-127.
- Pena R., Clare J. et al., "Doubly fed induction generator using back-[5] to-back pwm converters and its application to variable-speed wind energy generation," Proc. Inst. Elec. Eng., Electric Power Applications, May 1996, 143, (3), p.p. 231-241.
- Doradla S., Chakrovorty S., and Hole K., " A new slip power recovery scheme with improved supply power factor," IEEE Trans. Power Electron., Apr. 1988, 3, (2), p.p.200-207.
- Cadirci I., Ermis M., "Double-output induction generator operating [7] at subsynchronous and supersynchronous speeds: steady state performance optimization and wind-energy recovery, IEE Proceedings B - Electric Power Applications, Sept. 1992, 139, (5), p.p. 429-442.
- Mehta B., Bhatt Pragesh, Pandya Vivek, " Small signal stability [8] enhancement of DFIG based wind power system using optimized controllers parameters," Int. J. Electric Power & Energy System, 2015, p.p. 70-82.
- Ledesma P., " Doubly fed induction generator model for transient [9] stability, "IEEE Trans. on Energy Conversion, June-2005, 20, (2), p.p. 388-397.
- [10] Erlich I., Kretschmann Jorg, Fortmann Jens, et al.," Modeling Of Wind Turbines Based On Doubly-Fed Induction Generators For Power System Stability Studies," IEEE Trans. on Power Syst., August 2007, 22, (3), p.p. 909-919.
- [11] Feijo A., Cidrs J., and Carrillo C., "Third order model for the doubly-fed induction machine," Elec. Power Syst. Res., Mar 2000, 56, p.p. 121-127,.
- [12] Kretschmann Jorg, Wrede H., Mueller S.- Engelhardt, Erlich I., et al.,"Modeling Enhanced Reduced Order Model of wind turbines with DFIG for power systems stability studies ," The 1st Int. Power and Energy Conference, Nov. 2006.
- [13] Babypriva B. and Anita R., "Modelling, Simulation and Analysis Of Doubly Fed Induction Generator For Wind Turbines," J. of Electrical Engg., 2009, 60, (2), p.p.79-85.
- [14] Babu B. Chitti and Mohanty K.B., "Doubly-Fed Induction Generator for variable speed wind energy conversion systems-

modeling & simulation," Int. Journal of Comp. and Elec. Engg., Feb., 2010, 2, (1), p.p. 141-147.

- Marinelli M., Morini A., Pitto A. and Silvestro F.," Modelling of [15] Doubly Fed Induction Generator (DFIG) equipped wind turbine for dynamic studies," 43rd IEEE International ,Universities Power Engg. Conference, Sept. 2008, UPEC 2008, p.p. 1-6.
- Comparison Of 5th order and 3rd order machine models for Doubly Fed Induction Generator (DFIG) Wind Turbines," Electric Power Systems Research, 2003, 67, p.p. 207-215. [17] Ledesma P., Usaola J., "Effect of neglecting stator transients in
- doubly fed induction generator models," IEEE Trans. on Energy Conversion, June 2004, 19, p.p. 459–461.
- [18] Poller M.A., "Doubly-fed induction machine models for stability assessment of wind farms," IEEE Bologna Power Tech Conference Proceedings, June, 2003. 3,
- [19] Jiang Z. and Yu X., "Modeling and control of an integrated wind power generation and energy storage system," IEEE, Power & Energy Society General Meeting,, 2009, p.p. 1-8.
- Kundur P., "Power System Stability and Control," New York: McGraw-Hill, 1994.
- [21] Kundur P., Paserba J., Ajjarapu V. et al., "Definition and classification of power system stability," IEEE Tran. Power Sys., 2004, 19, (3), p.p.1387-1401.
- [22] Konstantinou C., " A study on the impact of Wind Generation on the Stability of Electromechanical Oscillations," Cornell University Library,, Feb. 2015
- [23] Wu F., Zhang X.P., et al., "Small Signal Stability Analysis And Optimal Control Of A Wind Turbine With Doubly Fed Induction Generator", IET Gener. Transm. Distrib., 2007, 1,(5), p.p. 751-760.
- [24] Massing J.R. and Pinheiro Humberto," Small Signal Stability Of DFIG With Series Grid-Side Converter", IEEE Brazilian Power Electronics Conference, Sep-Oct, 2009, p.p. 711-718.
- [25] Mishra Y., Mishra S., et al.," Small-Signal Stability Analysis of a DFIG-Based Wind Power System Under Different Modes Of Operation", IEEE Trans. on Energy Conversion, Dec. 2009, 24, (4) , p.p. 972-982.
- [26] Tsourakis G., Nomikos B.M. and Vournas C.D., " Effect Of Wind Parks With Doubly Fed Asynchronous Generators On Small-Signal Stability ", Int. J. Electric Power Systems Research, Jan. 2009, 79, (1), p.p.190-200.
- Dahal S., Mithulananthan N. et al., "Investigation of Small Signal [27] Stability of A Renewable Energy based electricity distribution system", IEEE PES General Meeting , 2010, p.p.1-8.
- [28] Li Lin, Liangliang S., Yihan Y., Youzhong M., Tao W., " Impact Of Svc On Small Signal Stability Of Induction Generator Connected Power Systems", IEEE-Asia-Pacific Power and Energy Engg. Conference, Mar, 2010, p.p.1-4.
- [29] Li X., Zeng Z., et al.," small signal stability analysis of large scale variable speed wind turbines integration", IEEE international conference on electric machines an systems, Oct, 2008, p.p. 2526-2530.
- [30] Perdana Abram, Carlson Ola et al.," Dynamic response of gridconnected wind turbine with doubly fed induction generator during disturbances," Nordic workshop on power and industrial electronics, Trondheim. 2004.
- [31] Mu He Ren , Wang Ji-Li, et al.," Impacts of DFIG-based wind farm on load modelling", IEEE Power & Energy Society General Meeting, July,2009, p.p. 1-6.
- [32] MK Das, S.Chowdhury, et al.," Dynamics behaviour of a grid connected DFIG for wind energy conversion during disturbances", IEEE, 44th Int. Universities Power Engg. Conference (UPEC), Sept. 2009, p.p. 1-5.
- [33] Masari Omar AL, Masari Musa AL, " Enhancement of Small Signal Stability of Wind Farms by Using STATCOM and HVDC Link", Int. J. of Emerging Science and Engg. (IJESE), 2015, 3, p.p. 4-10.
- Shawon M.Hasanuzzaman, Durra Ahmed Al-, et al., " Small Signal [34] Stability Analysis of Doubly Fed Induction Generator including SDBR", Journal of International Conference on Electrical Machines and Systems, 2013, 2, (1), p.p. 31-39.
- [35] Mi Zengqiang, Chen Yingjin, Liu Liqing, Yu Yang, " Dynamic Performance Improvement of Wind Farm with Doubly Fed Induction Generators Using STATCOM" International Conference on Power System Technology, 2010
- Ellis Abraham and Muljadi Eduard, "Wind power plant [36] representation in large-scale power flow simulations in WECC, Proc. 2008 IEEE PES General Meeting., July 2008, p.p. 1-6.